



# The Seqota Declaration: Innovative Government of Ethiopia Commitment to end stunting in 2030

### **Progress Update, Challenges and Lessons**

July 11, 2019
Dr. Sisay Sinamo
Senior Program Manager
Federal Program Delivery Unit



## **The Seqota Declaration**



- The Seqota Declaration is a government commitment to end stunting in Ethiopia among children under 2 years by 2030.
- The Seqota Declaration builds on and accelerates the implementation of National Nutrition Program II (i.e. NNP II) and implemented by poverty focused and selected NNP implementing sectors in three phases.

#### **Vision**

To see Ethiopia's children being free from under nutrition

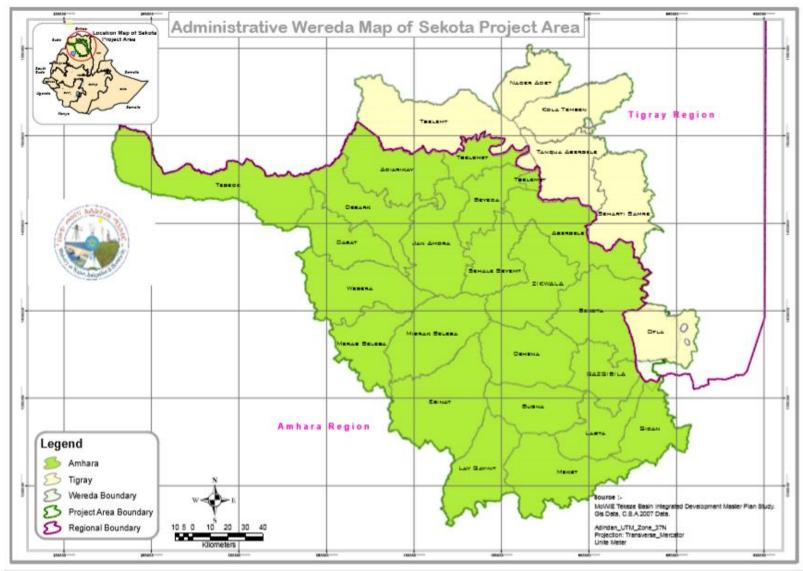
#### Goal

- To end stunting in children under 2 years by 2030.
- Multi-sector coordination is a complex and addressing the coordination issues requires diverse approaches at multiple level.



## **The Seqota Declaration**







## The Seqota Declaration



#### **Baseline Findings**

Study background: This study was conducted by the Ethiopian Public Health Institute (EPHI) with technical support from the Johns Hopkins University Bloomberg School of Public Health and with financial support from Big Win Philanthropy, Nutrition International and UNICEF, A total of 2,696 households in 13 of the 33 Segota Declaration Innovation Phase woredas (5 in Tigray and 8 in Amhara) were interviewed from March to April 2018.





100% of households experience post-harvest losses, and only 29% of households practice at least one post-harvest technology



11% of households benefit from small-scale irrigation schemes; 69% of these households use



Less than 1% of children aged 6-23 months and 9.8% of pregnant and lactating women consume a diversified diet (at least 4 food groups) when fasting





58% of households report practicing open defecation; prevalence is especially high in Tigray

21% of children aged 6-23 months had diarrhoea in the last two weeks





#### **Land Access** and Use



88% of households have access to land and the average plot size is 0.9 hectares

90% of households produce at most two food groups (cereals and legumes); 6% produce vegetables, less than 1% produce fruits



82% of households keep animals; of those, 82% keep livestock (oxen, cow, heifer) and 72% keep

Less than 40% of households had access to agricultural inputs (fruit or vegetables seeds, local and improved varieties of animals etc.) in the previous year



Use of **Agricultural** 

100% of households experience post-harvest losses: 30% practice at least one post-harvest technology



## **Technologies**

Contact with **Front Line** Workers and Community Groups



20% of households had contact with an agriculture extension worker in the last 3 months



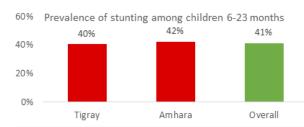
7% of households reported attending any training on agriculture or livestock in the last 3 months



Less than 25% of households participate in community groups for agriculture and livestock

#### Stunting levels remain high

Across the 33 Segota Declaration pilot woredas in Tigray and Amhara regions, 41% of children aged 6-23 months are stunted.



#### The Declaration in Numbers

2 Regions; 33 Woredas; 1,970 Schools; 177 Health Centers; 734 Health Posts; 192,303 Households; 4,010,157 people; 218,325 under two children; 135,784 pregnant and lactating women.



## 15 years implementation strategy (road map) with defined innovations



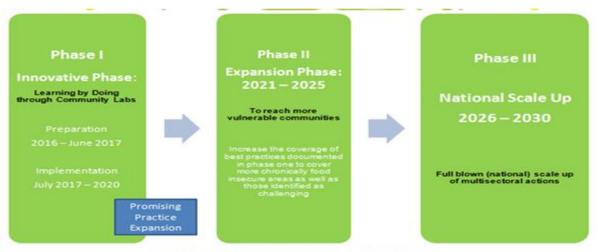
### **Implementation Strategy**

Eight Ministries	Six Innovations	Fifteen Year Roadmap		
Health	Federal and Regional-level Program Delivery Units	Phase 1: Innovation (2016-2020)		
Agriculture		Learning by doing		
Water, Irrigation & Energy	Community Labs			
Education	First 1000 Days Plus Public Movement	Phase 2: Expansion (2021-2025)		
Labour & Social Affairs	Agricultural Innovation & Technology Center (AITEC)	Reaching more vulnerable communities		
Women & Children's Affairs	Costed Woreda-based			
Finance	Multisectoral Nutrition Investment Plan	Phase 3: National Scale-up (2026-2030)		
Transport	Data Revolution	(2020-2030)		



# 1. Developing clear goal, targets and implementation (road) map





Seqota Declaration Implementation Phases

#### Sequeta Declaration Innovations

Program Delivery Unit

Community

Data Revolution

AITEC Center Costed woreda plan First 1000 days + public mov't

Region	Woredas	Total	Total	Total	PLWs	Stunting
		population	households	under two		prevalence
Amhara	27	3,202,486	762,497	165,019	108,323	49.7%
Tigray	13	807,671	192,303	53,306	27,461	46.6%
Total	40	4,010,157	192,303	218,325	135,784	48%



# 2. Partners mapping allows participation of all stakeholders Federal Sector Ministries and Regional Bureaus



<b>Federal Ministries</b>	Fed	dera	ıl Mir	nistri	es
---------------------------	-----	------	--------	--------	----

- 1. Health
- 2. Agriculture and Livestock Resources
- 3. Water, Irrigation and Electricity
- 4. Education
- 5. MOLSA
- 6. Women, Youth and Children Affairs
- 7. Environment, Forestry and Climate Change

#### Regional Sector Bureaus, Zonal and woreda

#### offices

- 1. Health
- 2. Agriculture and Natural Resources
- 3. Livestock and Fishery
- 4. Water, Irrigation and Electricity
- 5. Education
- 6. BOLSA

#### **Donors and Implementing Partners**

- **ACF**
- Bill and Melinda Gates Foundation
- Concern World Wide
- Care Ethiopia
- **DFID**
- **Embassy of France**
- FU
- FAO
- FH Ethiopia
- FHI 360, Alive and Thrive

- •GIZ
- •GAIN
- •Irish Aid
- Nutrition International
- Organization for Sustainable
- Development
- •SCI (GTN/INSPIRE)
- •UNICEF
- USAID
- •WFP
- •WHO
- World Bank
- World Vision Ethiopia

- •A4NH/FPRI
- Danish Aid Church
- RFST
- •TDA
- •ORDA

#### Universities

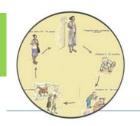
- Axum
- **Debre Tabor**
- Gondar
- Mekele



## 3. Clearly defined mandates and contributions from other sectors and with in the sector



Improved health and nutrition status of adolescents, women and children under two



Improved Nutritional status of school children



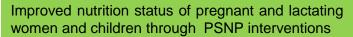
100% access to food all year round



Universal access to water supply sanitation and hygiene



Transform smallholders productivity and income





Enhance innovation around promotion of sustainable food systems (climate smart)

Improved gender equity, women empowerment and child protection



Zero Post-harvest food loss



Improved multi-sectoral coordination and governance





## 4. Leadership commitment and functional coordination mechanism at all level





President, Amhara Region

Federal Program
Delivery Unit

Amhara PDU

Tigray PDU

Zonal and
Woreda
Coordinators

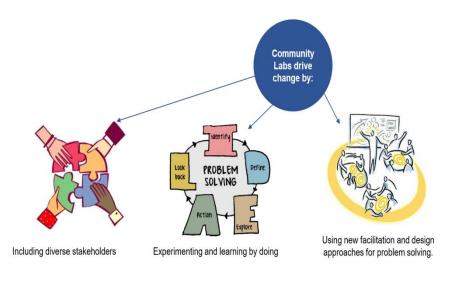
Zonal and
Woreda Level
Coordinators

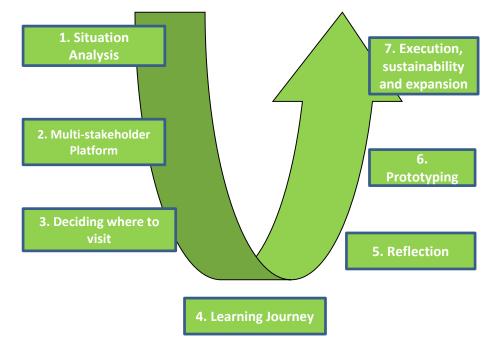
**President, Tigray Region** 



# 5. Community participation, ownership and creating a system to strengthening grass-root structures

"A Community Lab is a multi-stakeholder platform that brings different people together to develop a common understanding of a problem and work together to innovate solutions. A distinguishing feature of the Community Lab approach, compared with other multi- address malnutrition in all its sectoral platforms and programs, is an intentional change process built into the strategy forms which convenes diverse stakeholders together to better understand the problem and co-create solutions tailored to the local context. The convening and co-creation Nutrition (FAO 2014) process allows for diverse perspectives and new ideas to be heard, encouraging greater shared ownership over the solutions that are ultimately tested, tweaked, and eventually scaled up." (Synergos).







# 6. Accountability. Performance management and feedback for Implementers

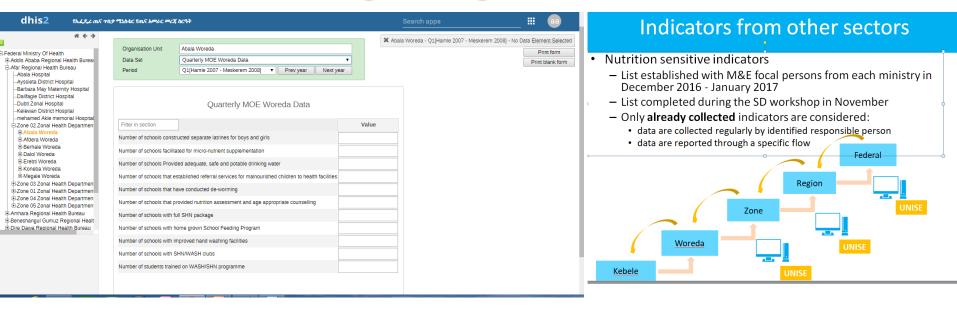
Implementing sector or partner	Plan versus Accomplishment (50)	Participation in key events (10)	Plan & Report completeness and timeliness (15)	Assignment and functionality of Focal person (10)	Budget allocation (15)	Over all Summary (100)
Federal 1	0	5	2	5	10	22
Federal 2	25	10	14	8	10	66
Federal 3	36	5	14	8	10	72
Federal 4	17	5	14	8	10	53
Federal 5	24	5	14	5	15	63
Federal 6	20	5	11	8	10	54
Partner 1	19	5	13	10	15	62
Partner 2	42	5	14	10	15	86
Partner 3	30	8	14	10	15	77
Partner 4	41	5	13	10	15	83
Partner 5	46	10	14	10	15	95
Partner 6	16	10	13	10	10	59
Partner 7	47	5	13	10	15	89

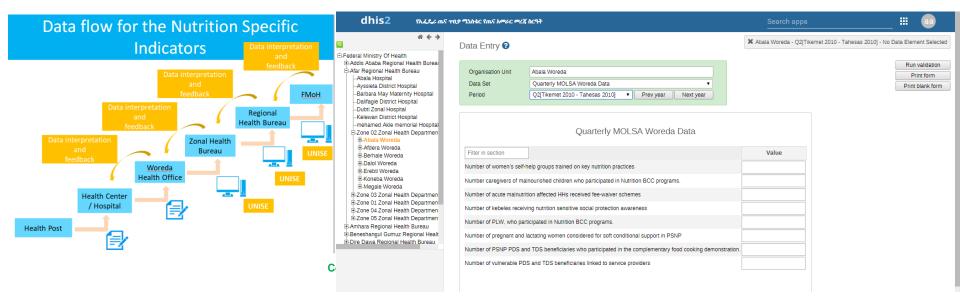
Green	>85 %
Yellow	50-84 %
Red	<49 %



## 6. Developing system for routine performance monitoring among all stakeholders



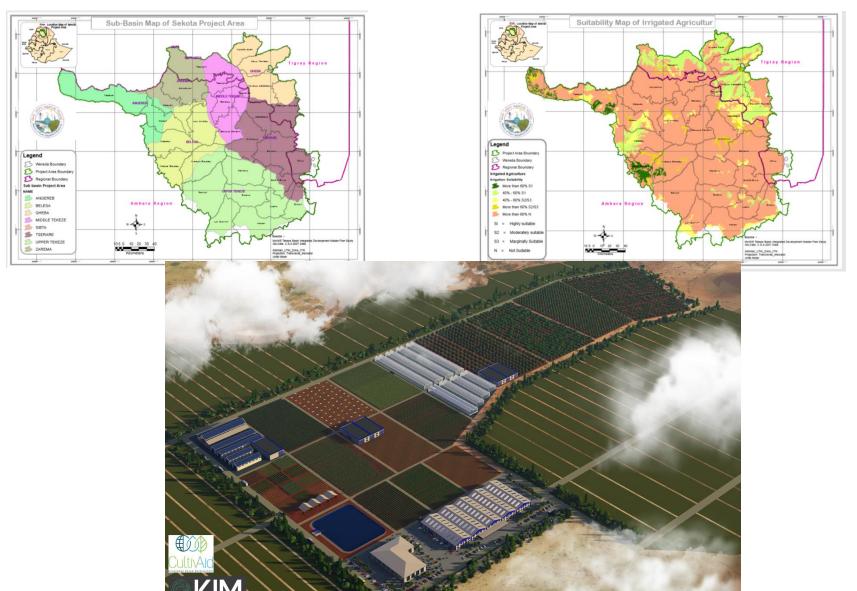






# 7. Promoting agricultural innovations and technologies using FTCs as a platform








# B. Resource mobilization, allocation and tracking system





	Total SD Innovation Phase Investment Budget (2010 -2012 E.C)								
	2010								
	Government	Donor through	Immplementing	Commuinty					
Level	allocation	government	Partners	contribution	Funding gap	Total			
Federal Ministries	1,381,844	10,858,789	12,148,927	89,537	2,641,409	27,120,506			
Amhara Region	12,795,078	15,490,233	975,065	8,616,021	54,793,804	92,670,201			
Tigray Region	5,032,612	6,705,217	17267676.37	9,490,934	25,159,674	63,656,112			
Total	19,209,534	33,054,239	30,391,668	18,196,491	82,594,887	183,446,819			
Contribution (%)	10	18	17	10	45				

2011								
	Government	Donor through	Immplementing	Commuinty				
Level	allocation	government	Partners	contribution	gap	Total		
Federal Ministries	1,785,243	14,145,095	9723822	76,237	3,240,210	28,970,607		
Amhara Region	275,887	9,858,575		10,835,098	80,368,238	101,337,798		
Tigray Region	7,548,917	10,057,824	13340332	14,236,400	37,739,512	82,922,985		
Total	9,610,047	34,061,494	23,064,154	25,147,736	121,347,960	213,231,391		
Contribution (%)	5	16	11	12	57			

2012									
	Government	Donor through	Immplementing	Commuinty					
Level	allocation	government	Partners	contribution	funding gap	Total			
Federal Ministries	1,674,291	14,338,563	8644658	100,959	3,415,825	28,174,297			
Amhara Region	283,850	6,579,796		11,780,453	58,687,288	77,331,387			
Tigray Region	2,516,306	3,352,608	13340332	4,745,467	12,579,837	36,534,550			
Total	4,474,447	24,270,967	21,984,990	16,626,879	74,682,951	142,040,234			
Contribution (%)	3	17	15	12	53				

2010 – 2012								
	Government	Donor through	Immplementing	Commuinty				
Level	allocation	government	Partners	contribution	Funding gap	Total		
Federal Ministries	4,841,378	39,342,447	30,517,407	266,732	9,297,445	84,265,410		
Amhara Region	13,354,815	31,928,604	975,065	31,231,573	193,849,330	271,339,387		
Tigray Region	15,097,834	20,115,649	43,948,340	28,472,801	75,479,023	183,113,648		
Total	33,294,027	91,386,700	75,440,812	59,971,106	278,625,799	538,718,444		
Contribution (%)	6.2%	17.0%	14.0%	11.1%	51.7%			

#### **Woreda Based Costed multi-sector plan**

- Developed using One goal, One Plan and One Monitoring and Evaluation planning framework
- Consists of costed federal ministries plan, regional bureaus plan and partners plan disaggregated by woreda



## 9. Conducting joint and harmonized public movement

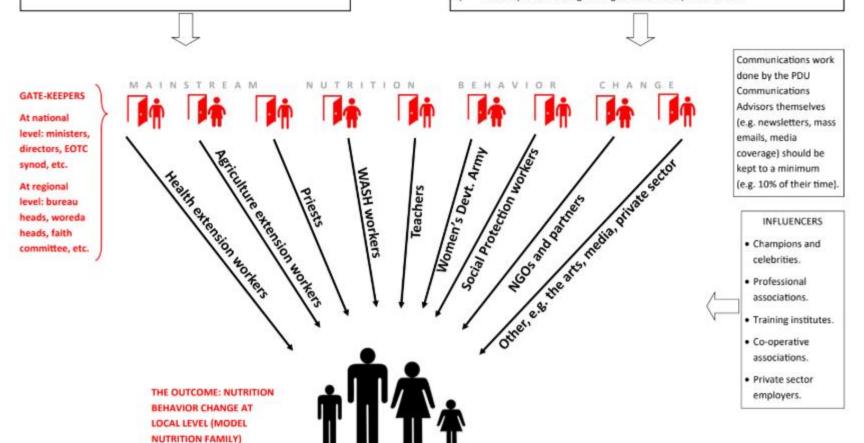


#### What might different gatekeepers agree to do?

- THE MOST IMPORTANT "ASK" IS TO DEPLOY FRONT LINE WORKERS FOR FACE TO FACE CONTACT AT LOCAL LEVEL. Households will not change behaviour without face-to-face contact.
- Other "asks" are to run events (training sessions, workshops, festivals, launches, etc) and to place articles in newsletters and the media.

#### How might gatekeepers be motivated to act?

- 1) Power: this is backed by the DPM and Regional Presidents.
- Recognition: their contribution will be publicly applauded (the PDUs need to be good at finding ways to recognize people).
- 3) Connection to success: the Segota Declaration program will be a great success.
- Relationship: they know and like the PDU members.
- Morality: this is the right thing to do for Ethiopia's children.



### **Acknowledgement**











Save the Children International /GtN

**FH ETHIOPIA** 





**ORDA** 















### **Invest for Nutrition!**

